Refining Fertility Programs

ADJUSTING MINERAL BASED FERTILITY THROUGH THE SEASONS

DEREK CHRISTIANSON - BRIX BOUNTY FARM

HTTP://WWW.BRIXBOUNTY.COM

DEREKCHRISTIANSON@GMAIL.COM

NOFA/MASS WINTER INTENSIVE JAN 13, 2018

Approaching Agriculture - Our Philosophy

Brix Bounty Farm Growing Food with Respect for the Earth & Future Generations

Minerals & Biological Activity - Keys to Healthy Crops

- 1) By addressing mineral deficiencies in our soils,
- 2) Increasing biological activities to ensure these minerals are available and biologically complexed,
- 3) And ensuring adequate moisture and air in our soils...

We can grow healthy crops

Yields and Farm Viability (\$) are Connected with Soil Health and Fertility Investments

Brix Bounty Farm - Taglines

Growing Food with Respect for the Earth & Future Generations.


Caring, Honoring, & Dignifying our Biological Systems

Nourishing Food Tastes Good

Building Fires with Fertility

Growing a Foundation for Health Starts in the Soil

Every Day... Solar Array



The Crop Year & Soil Year – Variable Conditions

Design for Resilience

Create Flexibility

Plan for Labor Costs

Management & Climate Conditions





Soil Testing & Soil Analysis

Soil Testing can be an <u>important tool</u> in determining fertility needs and making sound amendment choices.

It is only one of the "tools" used to make fertility decisions...

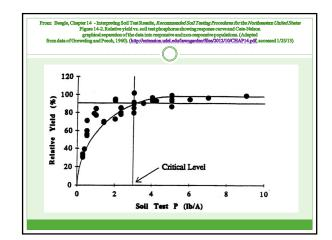
Strong Acid, Weak Acid and Saturated Paste Analysis

Field Sampling Depth - 6" if tilled, 4" if pasture/hay.

Soil pH: As pH goes down, soil becomes more acidic. More H⁺ ions in the soil; replacing Ca, Mg, K, etc. which are "cation" nutrients the plant needs. It's important to look at calcium and magnesium levels before using lime to amend the soil; otherwise may end up with Mg excess.

Selecting a Soil Lab

- Logan Labs (Ohio) http://www.loganlabs.com/ (Albrecht)
- o Mehlich-3 Extraction Strong Acid & ICP Spectrometry
 - * Mehlich 3 extractant (Mehlich, 1984) is a combination of acids (acetic [HOAc] and nitric [HNO3]), salts (ammonium fluoride [NH4F] and ammonium nitrate [NH4NO3]), and the chelating agent ethylenediaminetetraacetic acid (EDTA). (from NRCS article reference on next page)
 - × ICP = Inductively Coupled Plasma Spectrometry
- Saturated Paste Analysis
- University of Massachusetts Soil & Plant Tissue Testing Laboratory -http://www.umass.edu/soiltest/
- o Modified Morgan Extraction (ammonium acetate) weak acid
- o Note Regarding trace minerals... UMass rarely offers trace mineral rec's



Considering Different Soil Testing Procedures

- Aqua Regia Digest Recommended by Hugh Lovel ("complete" analysis)
 "Aqua regia digestion, which uses concentrated nitric (HNO3) and hydrochloric (HCl) acids"
- Recommended Soil Testing Procedures for the Northeastern United States
 - o 3rd edition, Revised July 1, 2011
 - http://extension.udel.edu/lawngarden/lawn-garden/soil-health-composting/recommended-soil-testing-procedures-for-the-northeasterm-united-states/
- · Phosphorous Soil Testing Methods
- $\verb|O|| \ \underline{Http://nmsp.cals.cornell.edu/publications/factsheets/factsheet15.pdf} \\$
- Selection of an Appropriate Phosphorous Test for Soils (NRCS)
 - $\begin{tabular}{ll} \underline{ ftp://ftp-fc.sc.egov.usda.gov/NSSC/Analytical_Soils/phosphor.pdf} \\ \end{tabular}$

Additional Soil Labs...

- A&L Eastern Labs http://al-labs-eastern.com/agricultural.html
- Cornell Soil Health Testing http://soilhealth.cals.cornell.edu/
- EarthFort (Soil Food Web Analysis) http://www.earthfort.com/
- International Ag Labs http://www.aglabs.com/
- o Morgan Extract Weak Acid (see Carey Reams)
- Kinsey's Agricultural Services http://www.kinseyag.com/ (Albrecht)
- Spectrum Analytic http://www.spectrumanalytic.com/
- Woods End Laboratory (Solvita CO₂ Test) http://woodsend.org/

Tests From One Lab Do Not Directly Translate to Another Lab

Soil, Plant, & Tissue Testing Resources

- Agro-One (NY State) http://www.dairyone.com/AgroOne/
 Modified Morgan & Mehlich-3 analysis available...
- University of Conn http://soiltest.uconn.edu/
- LaMotte Company http://www.lamotte.com/ • LaMotte Testing Kit Supplies
- Linus Pauling Institute Micronutrient Research for Optimum Health
 Tissue Analysis (currently used by BFA) http://lpi.oregonstate.edu/
- Pike Agri-Lab Supplies, Inc http://www.pikeagri.com/

Real Time Soil/Crop Analysis

Reminder – Soil Testing is done in a laboratory Relatively "small" sample of soil...

Farmers Footsteps as Fertility
Question - Observations - Answers - Questions
Knowledge Loop

- Reading the Soil, Reading the Plants, & Reading the Field
- Soil Conductivity EC or ERGS
- · Brix Levels of Sap, Fruit, etc.
- · pH and Conductivity of Sap, Nitrate & Potassium Meters
- Tissue Analysis

Crop Monitoring – Identifying Deficiencies

Heaps of Resources on the Web

Best to "consider" the full situation... specifically is the nutrient deficient in the soil and/or is the mineral not functioning in the plant



Mineral Balance, Moisture Availability, Crop Energy, etc...

typically we identify problems

May 7, 2018 FH Zucchini

Financials of Fertility Budgets (\$)

Example: 4 acres in production, at \$25K per acre Gross Income = \$100,000

Typical - 5-15% of gross spent on fertility (not including labor)
 Some as low as 3%...

Generally speaking, larger farms will have lower % of gross spent on fertility and soil testing... until scaled up to cash crops – where labor costs are lower and fertility costs become a greater portion of gross.

Fertility Expenses (organic mixed vegetables)

\$500 - \$2,000 per acre

- Soil Testing \$ Potting Soil \$ Equipment \$
- Soil Amendments (Fall Application ?) \$200-\$600 per acre
 Lime, Gypsum, Rock Phosphate, Mineral Balancers, Traces, Manure, Compost, etc.
- Crop Fertilizers \$150-\$300-\$450
 - o Pre-Plant or Top-dress "Starter"
- Sidedress, Foliar, Fertigation/Drench Inputs \$60-\$120 +
- Cover Crop Seed \$100-\$150-\$200 per acre

What are the potential savings? Reduced costs for pesticides & fungicides..

Improved Yields = Increased Gross Farm Income

Vegetable Crop Income – Can We Afford Fertility?

Imagine... 1 acre of Bolero Storage Carrots (43,650 sq. ft)
~40 x 1000 sq ft beds (200° x 5°) w/3 rows per bed
"low yields" of 1# per row foot - marketable roots
=600 row feet per bed = 600# of carrots per bed
=24,000 # carrots per acre
Wholesale at .50 per lb. = \$12,000

1.5# per row foot – marketable roots = 900# per bed 36,000# carrots per acre, @.50 = \$18,000 Wholesale @.60 = \$21,600

Direct Marketed Carrots at \$2/# = \$72,000 per acre... LABOR!

Soil Health & Human Health

Can we afford to not focus on fertility?

ERoEI – Energy Returned on Energy Invested

Energy Invested on Small Farms Includes: Human Labor
Energy Costs
Transportation Costs
Water & Resource Limitations
"Health Care" Costs – Future Expenses

Soil Testing Reference Terms

Acre Furrowslice = ~Top 6" of soil

Average weight of an acre furrowslice is 2 million lbs. 2,000,000 pounds

Pounds per Acre = lbs/acre or ppa or #/acre Parts Per Million = ppm

lbs/acre to ppm - <u>divide</u> lbs/acre <u>by 2</u> to get ppm e.g. 2,400 lbs/acre calcium = 1.200 ppm

> ppm to lb/acre – <u>multiply</u> ppm <u>times 2</u> e.g. 120 PPM magnesium = 240 lbs/acre

Cation and Total Cation Exchange Capacity

CEC and TCEC

Cation (definition) – nutrients with a positive charge Soil: Air, Water, Mineral (Sand, Silt, Clay) & OM Soil Colloids – Adsorption onto negative charges

Clay and Humus & Organic Matter (OM)

"Light" or Low CEC Soils <10 TEC "Heavy" or High CEC Soils >10 TEC

USEFUL LINK >>>

 $\underline{https://www.spectrumanalytic.com/support/library/ff/CEC_BpH_and_percent_sat.htm}$

milliequivalents (mEq) – 1 mg / 100 g

Acre furrow slice = volume of 1 acre, 6" deep

- 1.0 mEq of Calcium = 400 pounds of Ca in an acre furrow slice 1.0 mEq of Magnesium = 240 pounds of Mg in an acre furrow slice
- 1.0 mEq of Potassium = 780 pounds of K in an acre furrow slice
- 1.0 mEq of Sodium =460 pounds of Na in an acre furrow slice

1.0 mEq of Hydrogen = 20 pounds of H in an acre furrow slice

Math: Soil with TEC of 10 mEq -4000 lbs. of Ca would fully saturate the exchange sites in that soil. If we target 68% of our sites with Ca then $4000^{*}.68$ = 2,270 lbs. would be target Ca level

Minerals for the soil, plant, animal, and human

- CALCIUM (Ca⁺⁺)
- Magnesium (Mg⁺⁺)
- Potassium (K+)
- Nitrogen (N) NH_4^+ and NO_3^-
- Phosphorous (P)
- Sulfur (S)
- Carbon (C) and Hydrogen (H) and Oxygen (O)
- Sodium (Na)
- Trace Minerals: Boron (B), Copper (Cu), Iron (Fe), Manganese (Mn), Zinc (Zn)...Cobalt(Co), Iodine (I) Molybdenum(Mo), Nickel (Ni), Selenium (Se), Silica (S)...

Nutrient Uptake by Plants

Direct Root Intercept

Mass Flow

Diffusion

May 20 2016



& Complex Compounds (Paradigm Shift)

Nutrient Translocation - Xylem vs. Phloem

Organic Matter – So, So Very Important!

The Ultimate "Buffer"

Increases Nutrient Holding Capacity (Anion and Cation)

Mineralization of Organic Matter will release Nitrogen, Sulfur, and more.

Carbon in Organic Matter increases water holding capacity

Each 1% increase in top soil = \sim 20,000 gallons of water per acre... (1 acre inch = 27,154 gallons)

Soils (and Crop Growth) Through the Seasons

What are the soil temperatures
What is the active rooting zone depth

What is available top soil moisture

What is available subsoil moisture

What is the air temperature(s)


What are carbon dioxide levels

What is the size of the root system and what are the crop demands...

Springtime



Summer (N) Flush



Summer Drought... growing with minimal water



Lettuce TP August 9, 2016 – 8 days after transplanting w/o

Fall... a time of excess ?? (Sept 20, 2016)








The Ultimate "Buffer"

Increases Nutrient Holding Capacity (Anion and Cation)

Mineralization of Organic Matter will release Nitrogen, Sulfur, and more.

Carbon in Organic Matter increases water holding capacity

Each 1% increase in top soil = \sim 20,000 gallons of water per acre... (1 acre inch = 27,154 gallons)



"Simple" Field Tests

Design a very simple field trial...

implement, record, and observe

Example: Does Boron effectively play a role in root growth and/or disease prevention in brassicas?

Split a bed before seeding – apply boron to $\frac{1}{2}$ bed ... work into soil and seed, observation through stages of growth and above & below ground.

Boron applications – for Field Trial

Dry Granular Boron – QB-10 (may take time to release) Liquid Boron – QB-21 – either field applied or foliar

To test cautiously or aggressively?

Maybe split 2 beds = 4 application rates a) zero aka Control b) 5# of QB 21 (\sim 1 # B) per acre c) 10# of QB 21 per acre d) 15# of QB 21 per acre

Other factors: transpiration rate and calcium, silicon levels

Observe?>: Sap Pressure, Hollow/Solid Stem, Woodiness

Disease Pressure, Flavor, Fruit Set/Abortion,

Thank You

Handouts & Presentation Available at www.brixbounty.com

For more information on this presentation contact:

Derek Christianson **Brix Bounty Farm** 1 Seth Davis Way Dartmouth, MA 02748 508-992-1868 derekchristianson@gmail.com



Nitrogen – Nitrate NO₃- or Ammonium NH₄+ Target Level

not typically tested with mineral soil test

Reams (IAL): 40# Nitrate 40# Ammonium

- Nitrogen
- · Animal Health
- · Human Health
- Too much Nitrogen > insect infestations free amino

Nitrogen Availability

- · Availability through mass flow
- · Soil N levels are constantly changing
- Too much available N will reduce n fixation by microbes
- PSNT Pre-Sidedress Nitrate Test often used in conventional systems...
- Nitrogen Assimilation Enzymes
 - o Nitrate Reductase Enzyme (Mo)
- O Urease Enzyme (protein, Ni) Urea > Carbon Dioxide and Ammonia

Nitrogen – in Soils & Plants

Functions

Essential constituent in Amino Acids > Proteins

Growth Mineral

Nitrogen is present in every cell.

Addressing Nitrogen Deficiencies

Application Rates and Notes:

Biological N Fixation - Rhizobia, Azotobacter, etc. Cover Crops

Protein & Seed Meals

Alfalfa Meal, Linseed Meal, Soybean Meal Blood Meal, Feather Meal, Fish Meal, Chilean Nitrate - Natural Nitrate of Soda

Note: re – manure & composts

Costs & Benefits of Nitrogen

- Alfalfa Meal (2.6-0-2.3) \$20 per 50#, \$16 per # of N
- Blood Meal (12-0-0) \$80 per 50#, \$13 per # of N
- Soybean Meal (7-0.5-2.3) \$35 per 50#, \$10 per # of N
- Blended Fertilizer 5-4-3
- o \$10 = \$4 per # of N
- o \$20 = \$8 per # of N
- Fish Fertilizer Liquid @ \$6 per gal, \$18.75 per # of N
- Soil Application of 200# 5-4-3 starter = \$40-80 per acre
- Soil Application of 800# 5-4-3 starter = \$160-320 per acre

Practically Speaking - Nitrogen

- Cool spring soils N from biological activity may not be adequate for rapid growth... spring supplementation
- Consider adding N when digesting high lignin crop residue...
- Azotobacter N fixation (including phylloplane)
- · Natural Nitrogen flushes may create excesses (rain after drought)

Phosphorous - Anion

- P Major Nutrient
- · Phosphorous
- · Animal Health
- · Human Health

- Target Level
 (Mehlich-3)
 Phosphorous
 75 PPM 150PPM
- Phosphate (as reported on fertilizer labels) is P_2O_5 = Therefore, if soil reports report Phosphate levels you need to convert to Phosphorous
- Phosphate x .43 = Phosphorous, Phosphorous x 2.3 = Phosphate
- Fertilizers are usually reported as Phosphate levels
 - \circ 5-4-3 = Phosphate level is 4% therefore actual P is \sim 1.7%

Phosphorous Availability

- Availability very little of the P in soils is actually "available" at any given moment.
- Biology will greatly impact availability
 - Mycorhizzal
 - Biological Metabolites
 - o P solubilizing bacteria
- Nutrient tie-up's ... Fe (in the plant), Zn, etc.
- Mobility doesn't leach but will "run off...

Phosphorous – in Soils & Plants

- Functions
- Energy Production in Plants Respiration
- Photosynthesis
- Cellular enzymes
- Seed & Fruit Production

Addressing Phosphorous Deficiencies

- Bone Char/Bone Meal 0-16-0 (~32% total phosphate, ~33% Ca)
- Compost
- Guano
- Manure
- MAP (not allowed under NOP rules, 11-52-0 (23% P))
- Rock Phosphates (~27% phosphate, ~1.5% avail. ~12%P)
- Soft Rock Phosphate (20% phosphate, 3% avail. Phosphate, ~9%P) \$12.50 per 50# = <\$3 per lb. actual P

Costs & Benefits of Phosphorous

- 1000# soft rock phosphate application = \$250 per acre
- o ~30# available phosphate, ~200# total phosphate
- o ~13# actual available P, 90# total Phosphorous
- 200# bone char (0-16-0) ~\$20 per bag = \$80 per acre
 - \circ ~32# available phosphate, 64# total phosphate
 - o ~14# actual available P, 28# total Phosphorous
 - Sodium content ~6%
- 600# bone char (0-16-0) = \$240 per acre
 - o ~96# available phosphate, 192# total phosphate
 - o ~42# actual available P, 84# total Phosphorous

Practically Speaking - Phosphorous

- Phosphorous in the spring
 — consider supplementing in cool soils (while root systems are colonizing soils)
- Soluble P in the root zone will reduce mycorrhizzal activity... preference to not add too much soluble P!
- Increasing P availability by blending p inputs with compost/biology
- Carey Reams: Phosphorous of supreme importance...

Sulfur — Anion S "Minor" Nutrient Sulfur Animal Health Human health Reduction in atmospheric deposition with clean air act... Availability — depends on soil levels

Sulfur Availability Availability Mobility – will leach readily through soils, Sulfates take with them cations... Low OM soils – less Sulfur... Sulfate forms are readily available Elemental Sulfur – Requires microbes to mobilize

Sulfur — in Soils & Plants • Functions • Structural Part of Protein • Catalyst in Chlorophyll Production • Flavor Builder

Addressing Sulfur Deficiencies • *Calcium Sulfate (17% Sulfur) - \$12 per bag • \$1.40 per # of actual S (plus additional Ca) • Potassium Sulfate (17% Sulfur) - ~\$35 per bag • ~\$4 per # of actual S (plus additional K) • *Sul-Po-Mag (22% Sulfur) = \$20-40 per bag • \$1.80 - \$3.60 per # of actual S (plus additional K and Mg) • *Elemental Sulfur - 90%S - (look for OG) \$25 per 50# • \$.56 per # of actual S

Practically Speaking - Sulfur Sulfur deficiencies in the Northeast Maintenance applications of sulfur, especially on low OM soils. Don't rely solely on elemental Sulfur for S release Increase OM and circulation to improve S retention...

Calcium — Cation Ca⁺⁺ Major Nutrient Ca⁺⁺ Major Nutrient Target Level (Mehlich-3) SLAN: 1200 -2000+ lbs/acre Solomon — 1,900 lb/acre Base Saturation: 65-70% Mobility — will leach - rainfall (especially with nitrate or chlorides)

Calcium Availability Availability Critical Information Calcium is available to be picked up at the root tip. Mostly accessed through mass flow – "flow" i.e. water in soils drawn through plants. Low soil moisture and/or high humidity (low transpiration) will reduce Ca uptake. Boron synergy...

Calcium – in Soils & Plants Functions Role in nutrient uptake from roots Role in cell wall and membranes formation Calcium/Magnesium ratios in soil impact aeration

Addressing Calcium Deficiencies • Application Rates and Notes: • Gypsum – calcium sulfate (23% Ca, 17% S) • 200# per acre "fertilizer application" - \$50 per acre • 500# per acre addressing Mg excess... • Hi-Cal Limestone – (~35-40% Ca) • 1,000# - 4,000# per acre depending on soil test - \$100+ per acre • dolomitic lime (~20% Ca, 12% Mg - usually not recommended) • Rock Phosphates – i.e. soft rock phosphate (~20% Ca) • 200# - 2,000# per acre depending on soil test... \$50 - \$500 per acre • Micronized Calcium Sources - ~\$10 per acre

Costs & Benefits of Calcium • Amending Soils • Higher TEC will require greater amounts of Ca to "balance soils" but will also store larger reserves... • Low TEC soils may have to apply Ca regularly • Fertilizer applications \$10-100 per acre annually.

Practically Speaking - Calcium Which type of lime to apply... Gypsum – increase available Ca independent of pH Calcium – Saturation in Solution (vs. K, Mg, Na) Calciums – Reams "Biology Trumps Solubility" in Dec. 2012 Acres USA by Lawrence Mayhew Patterns... Setting growth patterns with Calcium

Magnesium – Cation Mg⁺⁺Major Nutrient Mghajor Nutrient Mghajor Nutrient Target Level (Mehlich-3) SLAN: 200+ lbs/acre Base Saturation: 10-15% Magnesium is mobile in plants, xylem & phloem Higher Mg reduces N "efficiency" (Kinsey)

Magnesium Availability Availability – through mass flow Mobility – Magnesium will leach – i.e. with sulfur Excessive Ca or K may limit Mg availability in solution.

Magnesium – in Soils & Plants Functions "Central" to chlorophyll molecule Key to phosphorous utilization Protein synthesis Plant oil & fat production – immune system Impact soil structure

Addressing Magnesium Deficiencies • Application Rates and Notes: • Dolomitic Lime –(~21% Ca, 12% Mg) • Beware of over-application • & "hardness" – impacting 1st year availability • Sul-po-mag (0-0-22, 11% Mg, ~20% S) • Magnesium Sulfate (13% Mg, 16% S)

Costs & Benefits of Magnesium • Dolomitic Lime • for amending soil Mg levels (initially on acid soils) • Best to split with Hi-Cal (to not overdo Mg levels) • Sul-Po-Mag for annual fertilizer applications/maintenance levels... • 100# per acre (\$20-40 per bag) = \$40-80 per acre • 200# per acre (\$20-40 per bag) = \$80-160 per acre • Magnesium Sulfate — Epsom Salts • 100# per acre (\$30 per bag) = \$60 per acre • Foliar applications — 10-15# per acre (100 gal water) = \$6-10

Practically Speaking - Magnesium

• Mg will impact Nitrogen "efficiency"

• Excessive nitrates may be reduced with Mg application

• Lighter, sandy soils – target higher Mg –(15-18% TEC)

• Spinach example of high Mg demand crop

• Capturing Energy through Photosynthesis

• Increasing the Net

Potassium – Cation Potassium – Kalium Potashen (old dutch word) Animal Health Human Health Potassium is listed as K₂0 Equivalent (often referred to as Potash) on fertilizer bags. K₂0 Potash is 83% elemental K.

Potassium Availability

- Building K K tough to "build up" when pH is above 6.5 (unless using manures/compost) b/c fewer exchange sites open for adsorption [Kinsey].
- K enters the roots primarily through diffusion.

Potassium – in Soils & Plants

- Functions
- Carbohydrate production, transport, & storage
- Regulating water guard cells stomata "poor man's irrigation"
- K "builds" bulk & size

Addressing Potassium Deficiencies

- Application Rates and Notes:
- Sulfate of Potash or Potassium Sulfate, Sul-Po-Mag
- Compost, Rock Dusts, & Zeolites
- Greensand ~7% Potash, ~6% elemental K
- o Slow long-term K release, less than half available.
- Use of greensand for soil building properties (clay)
- \circ 500# per acre (50# bag = \sim \$20) = \$200 per acre
- o 500# applications would add 30# K per acre (not all available)
- o ~\$6.67 per lb. of elemental K (& Ca, Mg, Fe and other traces).


Costs & Benefits of Potassium

- \bullet Sul-Po-Mag $\,\sim\!\!22\%$ potash, $\sim\!\!18\%$ elemental K
 - o 200# per acre (50# bag = \$20-30) = \$80-\$120 per acre
 - o 400# per acre = \$160-\$240 per acre
 - o \$2.22 per lb. actual K (at \$20 per bag) & (also Mg & S)
- Potassium Sulfate 50% potash, 42% K
- Typically broadcast 50-200#/acre in blend...
- o 50# per acre = \$33
- \$1.57 per lb. actual K (& also S)

Practically Speaking - Potassium

- Be aware of K sinks (fruits, tubers, & roots) these crops often have a high demand for Potassium.
 - o Beets
- Potatoes
- Tomatoes
- Woody plants have a high demand of K.
- Dry Period, Clay Soils, & Potassium
- If you are adding significant amounts of Sulfate of Potash to amend the soil, we often include a bit of gypsum & sul-po-mag or epsom salts to ensure soil solution doesn't become overly saturated with K.





Minerals – Quantities – Major, Minor, Trace

Classification "doesn't" denote level of importance

While we may aim for 2,000 or 3,000+ pounds of calcium per acre (depending on CEC)

we target 1-3 PPM of Boron, that's 2-6 pounds per acre...

and .25 PPM = ½ pound = 8 ounces molybdenum/acre

Enhancing Mineral Availability

Mineral Uptake occurs within a biological system!

Biology

Priming the Pump and Maintaining Plant Energy

Biodynamic Preparations – A case for expanded thinking

Capturing Mineral Nutrition through the Air

Increasing Circulation on Minerals in Soils & Plants

 Application of minerals —
 either to address deficiency or "jumpstart" biological system
 Or stimulation of biology to increase nutrient availability

 Crop uptake, root exudates, & residue sequestration

 Mineralization of residues "release" nutrients

 Nutrients available for uptake by biological community:
 microbes, bacteria & fungal community, etc....

And ultimately - root systems of following crops...

Assessing Mineral Deficiencies

Crop Symptoms
Tissue Analysis
Indicator Species
Paste Analysis and/or Plant Sap Analysis
Strong-Acid Test
Aqua Regia Digest

Boron – Anion

- **B** Trace Mineral
- Mined in CA., Turkey, S. America
- · Animal Health
- Human Health bone health...Ca
- Target Level
 (Mehlich-3)
 1-3 PPM
 Solomon:
 1/1000th Ca level (Astera)

- · Sap Pressure
- Nutrient Transport
- Mobility within plants varies by crop, many crops Boron mobility is limited in the phloem

Boron Availability

- Highly Leachable as Borate (H₄BO₄) affinity for N
- Lower pH = Higher Availability
- Dependent on Organic Matter (ability to hold anions)
- Low Moisture Limits B Availability (mass flow)
- High Calcium Levels Need Higher Boron Levels
- · Impacted by Calcium and Silica levels

Boron – in Soils & Plants

- · Cell Wall Structure
- o Bonding of Polysaccharides (molecular staple)
- Cell Division (all new growth)
- o Root Tips, New Leaves, & Bud Development, etc.
- Sugar Transport & Nutrient Translocation
- \circ Increased rate of transport from mature leaves \geq new growth
- Transporter of Potassium to Guard Cells (Stomata)
 - Water balance, transpiration > mass flow (nutrient uptake)

Addressing Boron Deficiencies

- Need to Show "Nutrient Deficiency" for Applications
- · Split Applications is Recommended
- · Careful, Careful, Careful
- Dry -QB10
- Foliar/Field Spray Solubor (21% B) Important to "stabilize" w/carbon

Costs & Benefits of Boron

- Soil Test .3 PPM Target is 1 PPM (low CEC, low CA)
- Soil Test .8 PPM Target is 1.5 PPM
- Soil Test 1.3 PPM Target is 2 PPM (high CA & potato)
- Deficit is .7PPM or 1.4#
- Apply Solubor (21%B) 7# Solubor per acre
- One option Backpack Application 3 x 4 gal. per acre
- Applied in late spring before planting (or late fall/winter)
- Solubor, liquid humate or fulvic acid (or compost tea), equiseteum (at brix bounty – also bit of molasses, fish (if fall or spring), & calcium)
- \$9.80 for Boron per acre + labor and other materials...

Practically Speaking - Boron

- · Calcium, Silica, & Boron
- Fall Application (Lovel) to allow for fungal incorporation
- "Chelate" with humic substance to prevent leaching at time of application
- Larger Plant generally a greater need for sap pressure...
- o i.e. a tomato at full-size vs. lettuce

Copper - Cation Cu Trace Mineral • Copper • Copper Sulfate - Bluestone • Cu SO₄ 5 H₂0 (penta-hydrate) • Animal Health • Human Health

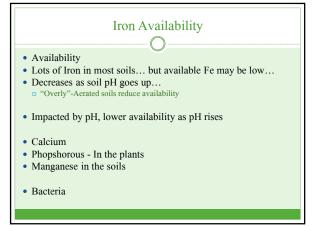


Addressing Copper Deficiencies Broadcast Copper Sulfate (25% Cu), Max 10 lbs. Copper Sulfate per acre/per year (Bionutrient Food Association) 28# CuS absolute maximum recommended—"harsh" on soil life. Foliar .1 - .25 # Copper (.4 - 1# Copper Sulfate) per acre Solomon 1 tsp/gal maximum... Reams ½ tsp per gallon foliar spray. Reams — Increasing copper availability with Sul-Po-Mag application late summer (mid-July 'til mid-September)


Costs & Benefits of Copper Once soil copper levels are raised, they often stay adequate for long periods. Copper Sulfate (25% Cu, 12.5% S) 50# bag = ~\$100 or \$2 per lb. of Copper Sulfate = ~\$8.00 per lb. actual Copper Soil Application: 10# CuS per acre = \$20.00 Soil applications positively impacts future seasons Foliar Application: 1# CuS per acre = \$2.00

Practically Speaking - Copper Buffering/Chelating Copper Applications Including raising pH (calcium) of foliar sprays, avoid dry/hot days For small grains - foliar early in stages of growth At tillering or <6th leaf for wheat Pollen fertility > number of grains in each head Copper affects flavor...

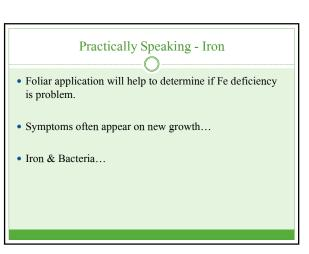




Iron – in Soils & Plants Functions Assist in the function of enzymes in chlorophyll production. Leaf Thickness Increase Capture of Solar Energy



Costs & Benefits of Iron Iron Sulfate 100# per acre broadcast = \$50 per acre Foliar spray of Iron Sulfate 3# per acre = \$1.50 per acre Common to apply Iron consistently in the turf industry.



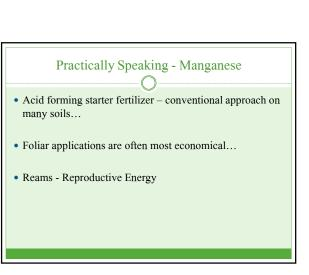
• Manganese – Cation Mn Trace Mineral • Manganese • Animal Health • Human Health • Mn travels freely in xylem, • Phloem transport is "limited" • Manganese is considered immobile within plants. Leaf Mn isn't considered mobile (however stem & root Mn can be mobilized).

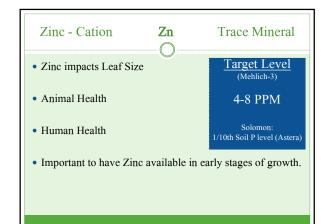
Manganese Availability Iron & Manganese pH: Mn availability decreases as the pH rises Aerated soils reduce Mn availability Use of acid forming fertilizers increases availability Manganese & Glyphosate (Huber Research) Saturated Soils possible to leach Manganese University of Wisc. – Soil & Applied Manganese (http://www.soils.wisc.edu/extension/pubs/A2526.pdf)

Manganese — in Soils & Plants • Functions • Catalyst in photosynthetic process • Chlorophyll synthesis • Activates Fat Forming Enzymes • Important Reproductive Energy • Important in Seed & Nut Production • Reams — Reproductive Energy

Addressing Manganese Deficiencies • Application Rates and Notes: • Use of Acid Forming Fertilizers • Broadcast up to 20# Manganese Sulfate per acre • We have seen recommendations as high as 200# MnS per acre! EXPENSIVE. • Foliar 3# Manganese Sulfate per acre or... • Foliar 1# Mn Sulfate – more dilute, easier to put into solution... may still yield results... • Application Rates and Notes • Manganese Sulfate – Max 20 lbs. Manganese Sulfate per acre/per year • Foliar Applications – often recommended for financial reason and availability

Costs & Benefits of Manganese • Manganese Sulfate (32% Mn, 19% S) • 50# bag = \$65.00 or \$1.15 per lb Manganese Sulfate • = \$3.50 per lb actual Manganese • Soil Application: 20# MnS per acre = \$22 • Foliar Application: 1-2# actual Mn per acre (usually 1# per application, 20-30 gallons water min.)... if foliar application of MnS at 3# MnS per acre = \$3.50



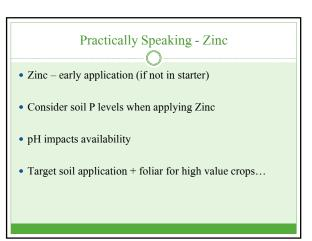




Zinc — in Soils & Plants Functions (http://www.spectrumanalytic.com/support/library/ff/Zn_Basics.htm) Production of Auxin (growth hormone) Protein Synthesis Starch Formation Root Development Chlorophyll Formation

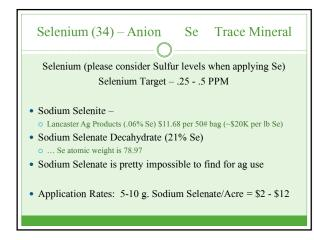
Addressing Zinc Deficiencies • Application Rates and Notes: • Often applied in starter fertilizers • Soil Application: 10# Zinc Sulfate per acre per year max • Others: Maximum 40# Zinc Sulfate per acre (WA State) • Foliar Application: .3 # to 1.5# actual Zn per acre • 1# to 4.5# Zinc Sulfate

Costs & Benefits of Zinc • Zinc Sulfate (35% Zn, 17% S) • 50# bag = \$45.00 or \$.90 per lb Zinc Sulfate • = \$3 per lb actual Zinc • Soil Application: 10#/acre = \$9.00 • If target 8PPM zinc and current test is 2PPM • 6PPM deficit = 12 lbs. acre deficit of Zinc • 10#/acre will apply \$\times 3.5 lbs. or 1.75PPM actual Zinc • Factoring crop uptake, biology, etc - usually \$\frac{3-4 years}{2}\$ to correct deficiency • Foliar Application: 1.5#/acre = \$1.35



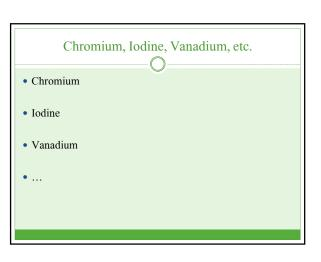
Cobalt — Cation Co Trace Mineral Cobalt: Cobalt Target — 1-2 PPM Broad spectrum traces — kelp, etc... Cobalt Sulfate Heptahydrate (21% Cobalt) — "soluble" Cobalt Sulfate \$10-\$15-\$20 per lb. — price changes... ~\$40-60-\$80 per lb. of actual Cobalt Continental Clay - https://www.continentalclay.com/detail.php?cat.id=197&aub.categorytD=110&PID=661 Application Rates: Variable — 1-4# Cobalt Sulfate per acre







Nickel – Cation Ni Trace Mineral Nickel – N metabolism and biological fixation Higher pH reduces availability Cu & Zn may "compete" with Ni for uptake Readily translocated within plants Symptoms show up on older leaves first... Broad Spectrum Traces... Nickel Sulfate Nickel Nutrition in Plants (Liu, June 2011, Univ. of Florida) http://edis.ifas.ufl.edu/hs1191



Available Nutrients for Plant Health

Paradigm Shift

Simple Ion Uptake > Complex Compounds

- Total Nutrients Aqua Regia Digest
- Mehlich-3 Available Nutrients ("Bank" or "Pantry")
- ${\color{olive} \circ}$ Modified Morgan is somewhere between a Mehlich 3 and Paste test
- Weak Acid or Saturated Paste ("Cash" or "Dinner Table")

Balance

Mineral & Nutrient Interaction - in Soils & Plants

Saturated Paste Analysis – Logan Labs Target BFA Target McKibben Targets • pH 6.2-6.5 Phosphorous .5ppm .3-.6 ppm • Sulfur 1-3 ppm, 5-6ppm 5ppm Calcium 30-50ppm, 60% 30-40 ppm 60% 6-10ppm, 18-20% 6-8 ppm 20% Magnesium 15-25ppm, 15% 12-15 ppm, 12-15% Potassium 5ppm, <5% <6 ppm Sodium Chlorides 25-50ppm <60 ppm • Bicarbonate 50-100ppm <90 ppm

Saturated Paste Analysis – Target's Continued

	BFA Targets	McKibben Target
• Boron -	.1 ppm	.051 ppm
• Iron -	.3 ppm	.5-1.5 ppm
 Manganese - 	.15 ppm	.0715 ppm
• Copper -	.05 ppm	.0508 ppm
• Zinc -	.1 ppm	.0715 ppm

- Soluble Salts 300-750 <1,000 ppm
- Traces + or .02 ppm variability from target is okay.

Tissue Test or Plant Sap Analysis-Targets

Target levels for tissue testing and plant sap analysis will vary depending on crop and the point of maturity.

Biodynamic Preparations - Rudolf Steiner

- bd 500 horn manure earthly formative forces (lime)
- bd 501 horn silica cosmic formative forces
- bd 502 Yarrow: Sulfur & Potassium, Traces
- bd 503 Chamomile: <u>Calcium</u>, K, <u>Sulfur</u>, & <u>Nitrogen</u>
- bd 504 Stinging Nettle, S, K, Calcium, & Iron
- bd 505 Oak Bark Calcium
- bd 506 Dandelion Silicon and Potasium
- bd 507 Valerian Phosphorous
- bd 508 Equiseteum Silicon

Cho Global Natural Farming – "DIY"

Cho Han-kyu, Cho Ju-Young - http://www.janonglove.com/

- Indigenous Microorganisms (IMO)
- Oriental Herbal Nutrient (OHN)
- Fermented Plant Juice (FPJ)
- Fish Amino Acid (FAA)
- Lactic Acid Bacteria (LAB)
- Water-soluble Calcium Phosphate (WCP)
- Water-soluble Phosphoric Acid (WPA)
- Water-Soluble Potassium (WP)