



# Foliar Sprays – Mid Season Corrections

A GUIDE TO FOLIAR SPRAY SELECTION AND APPLICATION

(SEE ALSO SUPPLEMENTAL HANDOUT)

DEREK CHRISTIANSON - BRIX BOUNTY FARM DARTMOUTH, MASSACHUSETTS HTTP://WWW.BRIXBOUNTY.COM

2016 SOIL & NUTRITION CONFERENCE



# Caution, Warning, Danger

Always error on the side of CAUTION, especially when testing new materials

WARNING: Sprays which are too concentrated or applied at the wrong time can burn plants. Too concentrated can be far worse than too little...

**DANGER:** Read Labels and Follow Safety Precautions

### Brix Bounty Farm

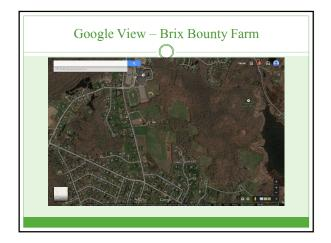
#### Growing a Foundation for Health Starts in the Soil

Harness Nature's Bounty -> Employing Nature's Diversity

Passion for Growing Food (Working in the Field)

Exponential Growth in Health Care Costs

Market to Our Immediate Community




Brix Bounty Farm - Labor & Experience

Derek Christianson – Growing Veg Since 2002. Brix Bounty 2008, Relocated (2 miles) in 2014

~7 acres under production w/3,500 sq. ft. under plastic

2 Full-Time Employees (March > Nov + winter) 1 Part-Time Seasonal (May-Aug) + 3-4 workshares David King – Tractor Work – primary tillage



Why Utilize Foliar "Nutrition"

At Brix Bounty > Our Aim is to Produce Top Quality Nutrition...

Foliar Sprays are one "Tool" in the Toolbox

They are Multi-Dimensional – Opportunity for Observation

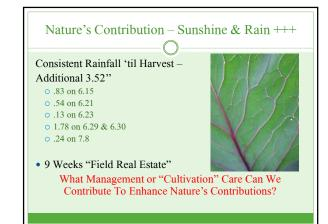
Help to Finely Tune Our Crops to Capture and Improve Upon Solar Energy & Nature's Bounty



Summer Cabbage '15- Farao, SR80, Caraflex

- Succession #2 Seeded in GH 3.30 into 72's 1 seed/cell
- Bed Prep:
  - o Pick Rocks 4.18 & 4.25 w/chisel plow and disking...
- o 4.25 spread Kreher's composted chicken manure
- o 4.29 "min-mix" and soft rock phosphate & final tillage
- Transplanted 4.30, hooped & row covered AG-19
- Cultivated \*5.18, \*5.26 removed row cover & handweed
- Cultivated 6.05 wheel track only
- O Survey 6.05 Zero Losses to Root Maggots or TP Failure
- $\bullet$  Harvest Started for SR80 July  $2^{nd} \sim July~9th$





What is Appropriate Tech.? Coverage and Labor

One 4 Gal. Backpack commonly covers ...

1/3 acre

1/6 acre - 6 backpacks per acre

1/12 acre

Therefore 3-12 Backpacks per acre (12-48 gallons)

 $\sim$ 15-20 minutes per backpack = 1 - 4 hours per acre

ATV or Tractor Mounted Sprayer 20 – 100 gallons per acre

Foliar Sprays... Considering The Actual Costs

Foliar Spray 5.18 Foliar Spray ~5.26 Foliar Spray ~6.09 2015 Cabbage: \$3.75 - \$5.00 per bed ~250+ marketable heads... \$.02 cents per head

Additional – Not Applied in 2015

Labor at Brix  $\sim$ 15-20 min per backpack... 6-8 beds per backpack (36 beds/acre) =  $\sim$ 2 hours per acre

Labor Costs per bed at \$15/hr. or .25 per minute

<3 minutes per bed = < \$.75 per bed per spray = \$2.25 labor Materials - avg. \$1-3 per backpack say \$.50 per bed = \$1.50





# Foliar Sprays are Not a "Silver Bullet"

Don't Generally Replace Soil Amendments

May Impact Crop Growth and Energy Male vs. Female "Switching toward Reproductive"

Results Not Guaranteed...

# Successful Foliar Sprays

Spray at the Right Time of Day (Early or **Late**)

Leaf Temperature Makes a Difference

#### Better Calcium Levels in Plants

#### Better Foliar Performance

Rule of 2% - Safe Concentration (~12 oz. per 4 gallon backpack) Follow Label Instructions



#### 6 Mid-Season Foliars to Consider

- 1. Basic Recipe To Continue to Build Momentum
- 2. Addressing Specific Mineral Deficiency
- 3. Reducing Nitrates Countering a Nitrogen Flush
- 4. Promoting Flower Set
- 5. Promoting Fruit Quality
- 6. After a Significant Flooding Event



### 1. Basic Foliar Recipe (4 gallons clean water)

- 2-4 oz. Molasses (OG Sugar Source)
- 4-8 oz. Organic Gem Fish (or other liquid fish)  $\{N+P\}$  or 3-6 oz. Sea-Shield (AEA)  $\{+Ca\}$  or 2-8 oz. On-Gard N
- ½ 1 oz. Liquid Kelp
- ½ 2 oz. Sea-Crop
- Fulvic Acid, Soluble Humates, or the like...
- "BioLink Micronutrients" or Traces (see handout)
- Couple of drops of Yucca (Therm X70)

And ...



# 2. Addressing a Nutrient Deficiency (e.g. Zinc)

Say Low Soil Zinc, High Soil Phosphorous and a "cool start to the season"

Preference is for soil applied Zinc Sulfate (36% soluble) or added to a starter...

Foliar Zinc - 1# Zinc Sulfate per Acre  $(\sim 1/4-1/2 \text{ # actual Zinc})$ Spray at  $(.5\% \text{ solution}) = \sim 2 \text{ oz. Zinc Sulfate per backpack}$ 

Add "chelating" agent of choice and "leaf exposure time" matters



## 3. Reducing Nitrates – Nitrate Reductase Enzyme

#### What if Yikes... Aphids ->

Base Spray – Omit Fish or Other N Sodium Molybdate (39% Mo) at 2 oz. per acre Magnesium Sulfate at 16-32 oz. per acre Iron Sulfate at 8-16 oz. per acre Boron (Solubor) at 8 oz. per acre Copper Sulfate at 8 oz. per acre

+ Chelating Agent of Choice



### 4. Promoting Flower Set

Emphasize the Following:

Ammonium Forms of Nitrogen (Reams)
Phosphorous

Traces – Boron, Cobalt, Copper, Molybdenum, Manganese, and Zinc

Apple Cider Vinegar ...



## 5. Promoting Fruit Quality

Calcium

Boron

Needs to be Sprayed when Fruit is Small Before Cell Expansion

> ? Potassium ? ? Cobalt?



# 6. After Significant Flooding

Our Experience - Well Drained Soil is Essential! <2% of our fields are at risk of a major event

> Possible to Supplement N,P,K Short-Term

> > "Full-Spectrum"

See U FL Tip Sheet in Handout

# Phylloplane Biology

Strive for Promoting "Good" Biology

Biological Inoculants (these are just a few) Complete Nutri-Tech Foliar

Compost Tea

Selecting between: Centrifugal, Diaphragm, & Piston Pump

Compost Junkie.Com

http://www.compostjunkie.com/support-files/foliar\_applications\_ct.pdf

#### ? The Future?

Bio-fortification w/ Selenium {Soil Applications in Finland}

Selenium & Sulfur Pathways – Very Heavy Gypsum Applications may Reduce Se Uptake for a Period

Animal & Human Health

?? A Case for Foliar Sprays ??

Focused Use of a Limited Resource

# Another Point for Consideration - Mixing the Spray Homogenizing

Energizing

Sharing Soul

Straining

Seasonal



#### Resources

6 Recommended Foliar Spray Resources (See Handout)

> Question Observe Reflect - Learn Adjust Repeat

#### Final Thoughts - Building Fires with Work

Consider labor inputs involved in agriculture...

Are there limiting factors which reduce rate of return on this labor?

If so, addressing these limiting factors is a step toward productivity and profitability.

Ask the right questions? What are you passionate about?

## Application Methods - Equipment & Supplies

- · Hand Held Sprayers
- Backpack Sprayers
- · Motorized Backpack Sprayers
- · Tractor Mounted Sprayers
- Calibrating Backpack Sprayers (3 links from Extension)
- http://pubs.ext.vt.edu/456/456-502/456-502\_pdf.pdf
  http://pubs.ext.vt.edu/456/456-502\_pdf.pdf
  http://extension.oregonstate.edu/linn/sites/default/files/pnw 320 calibrating and using backpack sprayers.pdf
  https://extv.bac.ncsu.edu/topic/agmachine/turt/pubs/ag-576-callibrating\_backpack\_sprayer.pdf

#### Sources and Manufacturers for Sprayers

- Cifarelli http://www.cifarelli.it
- Dramm http://www.dramm.com/html/main.isx
- Jacto http://www.jacto.com/
- Solo USA http://www.solousa.com/
- Other: Birchmeier, Chapin, ECHO, Hudson, Osatu, SP Systems
- Udor, Hypro
- · Tractor Mounted: Demco, Fimco, Hardi, Rittenhouse
- OESCO http://www.oescoinc.com/ (Conway, MA)
- PikeAgri Labs Refractometers, etc. <a href="http://www.pikeagri.com/">http://www.pikeagri.com/</a>

### **Upcoming Educational Events**

Hugh Lovel - March 5-7, 2016 Warren, Rhode Island

High Tunnels Fertility - March 14, 2016 (NOFA/Mass)

NOFA/Mass Webinar – 7PM - Tuesday April 26, 2016 Ensuring Nitrogen and Potassium Fertility Through the Growing Season - Initial Bed Preparation, the Economics of Compost, and Side Dressing

NOFA Summer Conference 2016

#### Thank You

Handouts & Presentation Available at www.brixbounty.com

For more information on this presentation contact:

> Derek Christianson Brix Bounty Farm 1 Seth Davis Way Dartmouth, MA 02748

508-992-1868 derekchristianson@gmail.com



